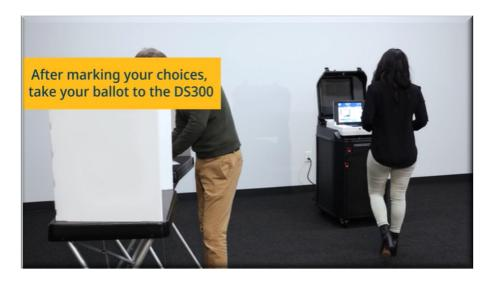




## DS300 Tabulator How to Cast Your Vote



After you are done marking your choices, take your ballot to the DS300.



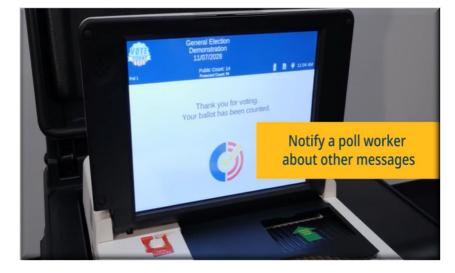
Insert your ballot into the secure tabulator in any direction.



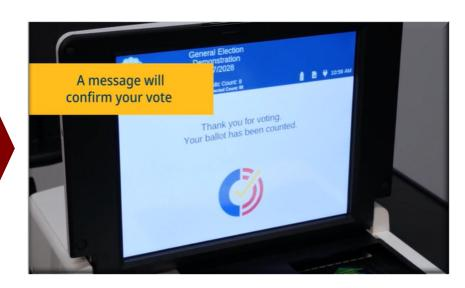
Allow the machine to pull in your ballot automatically.



The machine will scan your ballot.



Notify a poll worker if other messages appear.



A "Thank you for Voting" message confirms your vote has been captured.